

Education Stabilization Fund

ESF / ESF Reporting / HEER - 082463977 - Year Three - Page 19 - Review

HEER Recipient Reporting Data Collection -Year Three

Submitted: brenna.henry@nwktc.edu - 3/24/2023, 1:33:35 PM

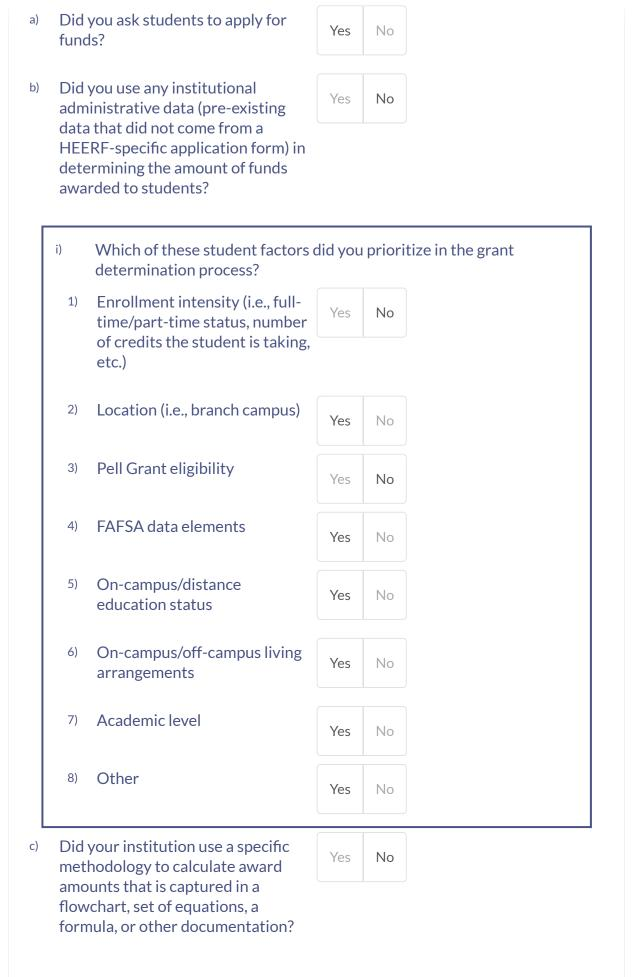
en	eral Information
Ins	titutions must provide complete answers to each question.
1)	Institutional Identifiers and Contact Information:
a)	Institution Name DUNS # UEI (SAM) NORTHWEST KANSAS TECHNICAL (082463977 JJESPN5LJSX9
b)	Identify the applicable OPEID(s) for this annual report:
	OPEID 00526700
c)	Identify the applicable IPEDS unitid(s) for this annual report:
	Unitid 155618
d)	For this annual report, please report on these HEERF grant PR/Award Numbers:
	PR/Award Number (Program) / Award Amount P425E203398 (Student Aid) / \$1,234,792
	PR/Award Number (Program) / Award Amount P425F201404 (Institutional Portion) / \$1,596,513
	PR/Award Number (Program) / Award Amount P425M200167 (Strengthening Institutions Program) / \$128,086
	PR/Award Number (Program) / Award Amount P425T220284 (Supplemental Support under American Rescue Plan) / \$101,589

Submitted

 a) HEERF quarter Quarterly Reporting Inttps://www.nwh b) Student and Int URLs posted Excampus(es), as 2021 notice in portion includ Student and Institution https://www.nwh ²See https://www.fet ³Include active land quarterly reporting were published prior 	tc.edu/covid-19 stitutional Portion R y your campus, or by	eporting: the institu		
 a) HEERF quarter Quarterly Reporting https://www.nwh b) Student and In URLs posted be campus(es), as 2021 notice in portion includ Student and Institution https://www.nwh ²See https://www.fet ³Include active land quarterly reporting to were published prior 	rly reporting webpag ^{JRL} tc.edu/covid-19 stitutional Portion R y your campus, or by	eporting: the institu		
 Quarterly Reporting https://www.nwh b) Student and In URLs posted by campus(es), as 2021 notice in portion includ Student and Institution https://www.nwh ²See https://www.fet ³Include active land quarterly reporting were published prior 	J _{RL} tc.edu/covid-19 stitutional Portion R y your campus, or by	eporting: the institu		
 b) Student and Ir URLs posted b campus(es), as 2021 notice ir portion includ Student and Institutio https://www.nwl ²See https://www.fe ³Include active land quarterly reporting w were published prior 	tc.edu/covid-19 stitutional Portion R y your campus, or by	the instit		
URLs posted b campus(es), as 2021 notice in portion includ Student and Institutio https://www.nwk ² See https://www.fe ³ Include active land quarterly reporting w were published prior	y your campus, or by	the instit		
portion includ Student and Institutio https://www.nwl ² See https://www.fe ³ Include active land quarterly reporting w were published prior	required by the publ	ic posting	requirement fro	
Student and Institution https://www.nwh ² See https://www.fe ³ Include active land quarterly reporting w were published prior	the Federal Register			
³ Include active land quarterly reporting were published prior		hat provic	e archived infor	mation. ³
quarterly reporting were published prior	deralregister.gov/d/2021-101	.96		
(https://www2.ed.go	ng/portal page(s) for quarterly vebpage(s) not referenced or li to quarterly reporting guidanc	nked from lan		
	v/about/offices/list/ope/heerfo	quarterlyrepo	t2022.pdf)	
How Aid Helped				
4) How has HEEF	F helped your institu	tion and y	our students?	
a) HEERF enable		ontinue o ^r	fering planned p	programs (i.e.,

Strongly disagree	Disagree	Neutral	Agree	Strongly agree	N/A	Unable to Determi
b) HEERF en pandemic		nstitution	to keep	student net pri	ices sin	nilar to pre-
Strongly disagree	Disagree	Neutral	Agree	Strongly agree	N/A	Unable to Determi
						uition, fees, books, supp grants, merit scholarshi
	abled my ir ronic devic				led by	providing them
Strongly disagree	Disagree	Neutral	Agree	Strongly agree	N/A	Unable to Determi
of droppin		o pandem		students enrol ed factors by p		
Strongly disagree	Disagree	Neutral	Agree	Strongly agree	N/A	Unable to Determi
contractor		ary levels		faculty, staff, ei re at risk of un		
Strongly disagree	Disagree	Neutral	Agree	Strongly agree	N/A	Unable to Determi
				nase COVID tes lents and facul		alth screening,
	althcare n					
	Disagree	Neutral	Agree	Strongly agree	N/A	Unable to Determi
and the he					N/A	Unable to Determin

5) How did your institution determine which students received emergency financial aid grants to students and how much each student would receive? Please indicate if any of the following strategies were used at least once during the reporting period



ľ

	The grantee has uploaded	1 file(s) in re	sponse to	this questic	on.	
	File Name Size	9	Last M	lodified		
	ssarp.pdf 112	2.2 KB	3/14/2	2023, 1:30:5	31 PM	
id D	Distribution					
6)	How did your institution students?	n distribute	e the eme	ergency fir	nancial aid	d grants to
a)	Checks		Yes	No		
b)	Electronic funds transfe deposit	er /Direct	Yes	No		
c)	Debit cards		Yes	No		
d)	Payment apps		Yes	No		
e)	Other		Yes	No		
mer	gency Grants - Guid	lance				
7)	Did your institution pro instructions, directions	ovide any	Yes	No		
	about the emergency fi	.g., FAQs) nancial aid				

Emergency Grants - Counts, Student, and Institution Funds

Emergency Grants - (a)(2), (a)(3), and (a)(4) Funds

Emergency Grants - Min/Max, Calculated Totals, and Averages

8) What percentage of students received emergency grants and how much did students receive in emergency grants by fund type and student type? Note: Institutions must provide complete answers to each question.

a) Complete the following table:

When IPEDS definitions apply (categories labeled with "(IPEDS categories)" in the form), use the same category for each student that is used to report to IPEDS. For the second and third annual HEERF reports (reporting on calendar years 2021 and 2022 in early 2022 and early 2023 respectively), if a student is not reported to IPEDS, for example because they are not enrolled for credit in courses that could lead to an award, then report that student under "Students not categorized in IPEDS." In the third, fourth, and fifth annual HEERF reports "Students not categorized in IPEDS" will no longer be an option in the form and institutions will need to track all of their students (regardless of if they would be included in IPEDS enrollment counts) and categorize them using the IPEDS classification methodology

Emergency Financial Aid Grants Awarded to Students: Report only disbursements related to Emergency Financial Aid Grants including using those grants to satisfy outstanding accounts. Any disbursements unrelated to Emergency Financial Aid Grants should not be included in the reported expenditures

Minimum and maximum award

Minimum (non-zero amount) combined (combined across HEERF funds) amount awarded to any one student who received any HEERF funds.

Amount disbursed to Undergraduate₆ full-time₈ Pell grant recipients₉

\$200.00

Amount disbursed to Undergraduate₆ full-time₈ Non-Pell grant recipients₁₀

\$0.00

Amount disbursed to Undergraduate₆ part-time Pell grant recipients

\$200.00

Amount disbursed to Undergraduate₆ part-time Non-Pell grant recipients

\$0.00

 $\mathbf{\Lambda}$

Amount disbursed to Graduate full-time recipients \$0.00 Amount disbursed to Graduate part-time recipients \$0.00 Amount disbursed to Other7 recipients \$0.00 **Overall Minimum** \$200.00 Minimum and maximum award Maximum combined (combined across HEERF funds) amount awarded to any one student who received any HEERF funds. Amount disbursed to Undergraduate₆ full-time₈ Pell grant recipients₉ \$500.00 Amount disbursed to Undergraduate₆ full-time₈ Non-Pell grant recipients₁₀ \$0.00 Amount disbursed to Undergraduate₆ part-time Pell grant recipients \$500.00 Amount disbursed to Undergraduate₆ part-time Non-Pell grant recipients \$0.00 Amount disbursed to Graduate full-time recipients \$0.00 Amount disbursed to Graduate part-time recipients

\$ 0.00 Amount disbursed to Other7 recipients \$0.00 **Overall Maximum** \$500.00 **HEERF** Amount of Grants Disbursed What was the amount of grants disbursed to students through all HEERF funds? Amount disbursed to Undergraduate₆ full-time₈ Pell grant recipients₉ \$49,095.00 Amount disbursed to Undergraduate₆ full-time₈ Non-Pell grant recipients₁₀ \$0.00 Amount disbursed to Undergraduate₆ part-time Pell grant recipients \$1.700.00 Amount disbursed to Undergraduate₆ part-time Non-Pell grant recipients \$0.00 Amount disbursed to Graduate full-time recipients \$0.00 Amount disbursed to Graduate part-time recipients \$0.00 Amount disbursed to Other₇ recipients \$0.00 Total amount disbursed to Students

\$50.795.00

Average HEERF Amount Awarded

Among students who received HEERF emergency financial aid grants, what was the average award amount per student?

Amount disbursed to Undergraduate₆ full-time₈ Pell grant recipients₉

\$423.23

Amount disbursed to Undergraduate₆ full-time₈ Non-Pell grant recipients₁₀

\$0.00

Amount disbursed to Undergraduate₆ part-time Pell grant recipients

Amount disbursed to Undergraduate₆ part-time Non-Pell grant recipients

Amount disbursed to Graduate full-time recipients

Amount disbursed to Graduate part-time recipients

Amount disbursed to Other7 recipients

Total amount disbursed to Students

\$423.29

⁶For students in both undergraduate and graduate categories, classify as a graduate student.

⁷Students that are not considered undergraduate or graduate students, for example, non-credit students.

⁸For students who had multiple enrollment intensities, classify as full-time.

⁹Designate the student as a Pell grant recipient if the student was a Pell grant recipient at any time within the applicable reporting period.

¹⁰Includes non-FAFSA filers.

Emergency Grants - Title IV

- 8) What percentage of students received emergency grants and how much did students receive in emergency grants by fund type and student type? Note: Institutions must provide complete answers to each question.
- b) Among the students enrolled in your institution, how many were NOT Title IV eligible throughout their enrollment during the reporting period? Enrolled Students Not Eligible 439

Based on the Department's Final Regulations issued on May 14, 2021 (86 FR 26608, available at https://www.federalregister.gov/d/2021-10190), students are not required to be eligible for Title IV student financial aid in order to receive HEERF emergency financial aid grants. Title IV eligibility for this question is based on the number of students for whom the institution has received an Institutional Student Information Record (ISIR) plus the number of students should be classified as Title IV eligible if they were determined to be Title IV eligible at any point during the reporting period.

- The percentage of students enrolled in your institution who were NOT Title IV eligible throughout their enrollment during the reporting period is Percentage of Enrolled Students Not Eligible 65.92%
- c) Among students who received emergency financial aid grants, how many were NOT Title IV eligible throughout their enrollment during the reporting period? Students Not Eligible Who Received Grants 0

i) The percentage of students who received emergency financial aid grants who were not Title IV eligible throughout their enrollment during the reporting period is Percentage of Students Not Eligible Who Received Grants

0.00%

Emergency Grants - Race/Ethnicity

~

8) What percentage of students received emergency grants and how much did students receive in emergency grants by fund type and student type?

Note: Institutions must provide complete answers to each question.

d) What number of students were enrolled, what number received emergency grants, and how much grant aid did the students receive by IPEDS race/ethnicity categories?

American Indian or Alaska Native

Enrolled student count (unduplicated)

8

Number of students who received at least one Emergency Financial Aid Grant (unduplicated)

0

What was the total amount of Emergency Financial Aid Grants disbursed to students through all HEERF funds?

\$0.00

Average HEERF Amount Awarded

Asian

Enrolled student count (unduplicated)

1

Number of students who received at least one Emergency Financial Aid Grant (unduplicated)

0

What was the total amount of Emergency Financial Aid Grants disbursed to students through all HEERF funds?

\$0.00

Average HEERF Amount Awarded

Black or African American

Enrolled student count (unduplicated)

49

Number of students who received at least one Emergency Financial Aid Grant (unduplicated)

28

What was the total amount of Emergency Financial Aid Grants disbursed to students through all HEERF funds?

\$13,500.00

Average HEERF Amount Awarded

\$482.14

Hispanic/Latino

Enrolled student count (unduplicated)

113

Number of students who received at least one Emergency Financial Aid Grant (unduplicated)

42

What was the total amount of Emergency Financial Aid Grants disbursed to students through all HEERF funds?

\$17,314.00

Average HEERF Amount Awarded

\$412.24

Native Hawaiian or Other Pacific Islander

Enrolled student count (unduplicated)

0

Number of students who received at least one Emergency Financial Aid Grant (unduplicated)

0

What was the total amount of Emergency Financial Aid Grants disbursed to students through all HEERF funds?

\$0.00

Average HEERF Amount Awarded

White

Enrolled student count (unduplicated)

463

Number of students who received at least one Emergency Financial Aid Grant (unduplicated)

42

What was the total amount of Emergency Financial Aid Grants disbursed to students through all HEERF funds?

\$17,081.00

Average HEERF Amount Awarded

\$406.69

Two or more races

Enrolled student count (unduplicated)

12

Number of students who received at least one Emergency Financial Aid Grant (unduplicated)

7

What was the total amount of Emergency Financial Aid Grants disbursed to students through all HEERF funds?

\$2,650.00

Average HEERF Amount Awarded

\$378.57

Race/ethnicity unknown

Enrolled student count (unduplicated)

1

Number of students who received at least one Emergency Financial Aid Grant (unduplicated)

1

What was the total amount of Emergency Financial Aid Grants disbursed to students through all HEERF funds?

\$250.00

Average HEERF Amount Awarded

\$250.00

Nonresident alien

Enrolled student count (unduplicated)

	umber of students who received at least one Emergency Financial Aid Gran Induplicated)
0	
	/hat was the total amount of Emergency Financial Aid Grants disbursed to sudents through all HEERF funds?
\$(0.00
A	verage HEERF Amount Awarded
S	tudents not categorized in IPEDS
E1	nrolled student count (unduplicated)
	umber of students who received at least one Emergency Financial Aid Gran Induplicated)
	/hat was the total amount of Emergency Financial Aid Grants disbursed to sudents through all HEERF funds?
\$(0.00
A	verage HEERF Amount Awarded

V

	Institutional expenditures	
)	Provide the total amount of HEERF funds ex period on each of the following categories:	pended during the reporting
	Providing additional Emergency Financial Ai	d Grants to students.
	Amount in (a)(1) institutional d Amount in (a)(2) dollars, if appl \$0.00 \$0.00	i Amount in (a)(3) dollars, if appli \$23,067.39
	Explanatory Notes	
	Using Emergency Financial Aid Grants to cov account balances for costs such as debt forg tuition, or fees.	•
	Amount in (a)(1) institutional d Amount in (a)(2) dollars, if appl \$0.00 \$0.00	i Amount in (a)(3) dollars, if appli \$27,727.61
	Explanatory Notes	
		li li
	Indirect cost recovery/facilities and administ the grants.	trative costs charged on
	Amount in (a)(1) institutional d Amount in (a)(2) dollars, if appl \$0.00 \$0.00	i Amount in (a)(3) dollars, if appli \$ 0.00
	Explanatory Notes	
	Covering the cost of providing additional tec students, such as laptops or tablets, or cover technology fees.	. ,
	Amount in (a)(1) institutional d Amount in (a)(2) dollars, if appl \$ 0.00 \$ 0.00	i Amount in (a)(3) dollars, if appli \$ 0.00

		1.
-	ng the costs of high-speed to an online environmer	
Amount in (a)(1) institutional d \$ 0.00	Amount in (a)(2) dollars, if appli \$ 0.00	Amount in (a)(3) dollars, if appli. \$ 0.00
Explanatory Notes		1.
housing costs to reduct off-campus housing for travel expenses for stu	ing to one student per ro e housing density; paying r students who need to b dents who need to leave or campus interruptions	g for hotels or other e isolated; paying campus early due to
\$ 0.00	\$ 0.00	\$ 0.00
Explanatory Notes		1.
Subsidizing food servic provide pre-packaged operations to accommo	te to reduce density in ea meals, or to add hours to odate social distancing. Amount in (a)(2) dollars, if appli \$ 0.00	food service
Subsidizing food servic provide pre-packaged operations to accommo Amount in (a)(1) institutional d	meals, or to add hours to odate social distancing. Amount in (a)(2) dollars, if appli	Amount in (a)(3) dollars, if appli.
Subsidizing food service provide pre-packaged operations to accommon Amount in (a)(1) institutional d \$ 0.00 Explanatory Notes Costs related to operation	meals, or to add hours to odate social distancing. Amount in (a)(2) dollars, if appli \$ 0.00 ting additional class sect se for hiring more instruc	Amount in (a)(3) dollars, if appli. \$ 0.00

1

Explanatory Notes

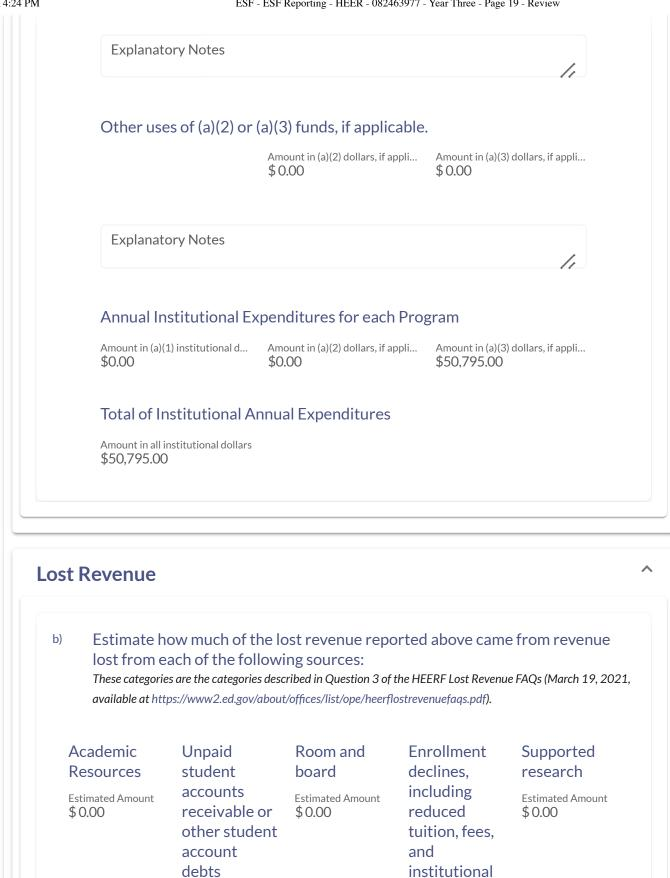
Amount in (a)(2) dollars, if applical \$ 0.00 Purchasing, leasing, or supplies (such as labor number of students sh	le(s) of construction, renovation, an ble renting additional instru atory equipment or comp aring equipment or supp	ictional equipment and
supplies (such as labor number of students sh	atory equipment or com	
Amount in (a)(1) institutional d	Amount in (a)(2) dollars, if appli	lies during a single
\$ 0.00	\$ 0.00	\$ 0.00
Explanatory Notes		1,
- · ·	d staff training in online in ff who are providing train lities. Amount in (a)(2) dollars, if appli \$ 0.00	
Explanatory Notes		1,
	renting additional equip ng, or upgrading campus rks to parking lots or pub	wi-fi access or

Explanatory	Notes
-------------	-------

1

	ased, describe those activities in the	
Amount in (a)(1) institutional d \$ 0.00	Amount in (a)(2) dollars, if appli \$ 0.00	Amount in (a)(3) dollars, if app \$ 0.00
Explanatory Notes		
Conducting direct out	reach to financial aid app	licants about the
opportunity to receive unemployment of a far	a financial aid adjustmer nily member or independ oed in section 479A of the	nt due to the recent lent student, or other
Amount in (a)(1) institutional d \$ 0.00	Amount in (a)(2) dollars, if appli \$ 0.00	Amount in (a)(3) dollars, if app \$ 0.00
Explanatory Notes		
	e from all sources. ERF Lost Revenue FAQs (March 19, ately included in an estimate of lost	
Amount in (a)(1) institutional d \$ 0.00	Amount in (a)(2) dollars, if appli \$ 0.00	Amount in (a)(3) dollars, if app \$ 0.00
Explanatory Notes		
Explanatory Notes		/.
	stitutional Portion funds.	

Implementing evidence-based practices to monitor and suppress



charges

\$0.00

Estimated Amount

(including

and

tuition, fees,

institutional charges)

Estimated Amount \$ 0.00

Summer terms and camps

Estimated Amount

\$0.00

Auxiliary services sources

Cancelled ancillary events

Disruption of food service

Estimated Amount \$ 0.00

, Estimated Amount \$ 0.00

Estimated Amount \$ 0.00

Dormitory services

Estimated Amount \$ 0.00

Childcare services

Estimated Amount \$ 0.00

Use of facilities or venues, including external events such as weddings, receptions, or conferences (other than facilities associated with sectarian instruction or religious worship) Bookstore revenue

Estimated Amount \$ 0.00

ith r ship)

Estimated Amount \$ 0.00

Parking revenue Estimated Amount \$ 0.00	Lease revenue Estimated Amount \$ 0.00	Royalties Estimated Amount \$ 0.00	Other operating revenue Estimated Amount \$ 0.00
Total (a)(1) lost revenue funds \$ 0.00	Total (a)(2) lost revenue funds \$ 0.00	Total (a)(3) lost revenue funds \$0.00	TOTAL LOST REVENUE HEERF \$0.00 Estimated amounts need to sum to amounts reported in 9a

c) Briefly describe the "other operating revenue" reported above:

Enro	Ilment - Academic
10)	Provide the unduplicated count of students who were enrolled at least once a degree/certificate seeking student within the reporting period and their enrollment status at the end reporting period. The three statuses (completed withdrawn, and still enrolled) need to add up to the total number of students enrolled.
E	nrollment status for all degree/certificate-seeking stude ^
	a) Complete the following table for the applicable reporting period Academic level UNDERGRADUATE STUDENTS For students in both undergraduate and graduate categories, classify as a graduate student
	Number of degree/certificate seeking students Degree/Cert Seeking Students 304
	Number of degree/cert. seeking students who completed a program at your institution Students Completed 0
	Number of degree/cert. seeking students who did not complete but were still enrolled at your institution Students Did Not Complete 278

Academic level GRADUATE STUDENTS

For students in both undergraduate and graduate categories, classify as a graduate student

Number of degree/certificate seeking students

Degree/Cert Seeking Students 0

Number of degree/cert. seeking students who completed a program at your institution

Students Completed 0

Number of degree/cert. seeking students who did not complete but were still enrolled at your institution

 $\begin{array}{c} \text{Students Did Not Complete} \\ 0 \end{array}$

Number of degree/cert. seeking students who did not complete and withdrew from your institution

Students Withdrew $\mathbf{0}$

Pell grant status (undergraduates only) PELL GRANT RECIPIENTS

Designate the student as a Pell grant recipient if the student was a Pell grant recipient at any time within the applicable reporting period

Number of degree/certificate seeking students

Degree/Cert Seeking Students 145

Number of degree/cert. seeking students who completed a program at your institution

 $\begin{array}{c} \text{Students Completed} \\ 0 \end{array}$

Number of degree/cert. seeking students who did not complete but were still enrolled at your institution

Students Did Not Complete 130

Number of degree/cert. seeking students who did not complete and withdrew from your institution

Students Withdrew 15

Pell grant status (undergraduates only) NON-PELL GRANT RECIPIENTS

Designate the student as a Pell grant recipient if the student was a Pell grant recipient at any time within the applicable reporting period

Number of degree/certificate seeking students

Degree/Cert Seeking Students 159

Number of degree/cert. seeking students who completed a program at your institution

Students Completed 0

Number of degree/cert. seeking students who did not complete but were still enrolled at your institution

Students Did Not Complete 148

Number of degree/cert. seeking students who did not complete and withdrew from your institution

Students Withdrew **11**

Enrollment intensity

PART-TIME

For students who had multiple enrollment intensities, classify as full-time

Number of degree/certificate seeking students

Degree/Cert Seeking Students 5

Number of degree/certificate seeking students who completed a program at your institution

 $\begin{array}{c} \text{Students Completed} \\ 0 \end{array}$

Number of degree/certificate seeking students who did not complete but were still enrolled at your institution (i.e., last enrollment record at the end of the reporting period is not a withdraw record)

Students Did Not Complete 5

Number of degree/certificate seeking students who did not complete and withdrew from your institution (i.e., no completion record and the last enrollment record at the end of the reporting period is a withdraw record)

 $\begin{array}{l} \text{Students Withdrew} \\ 0 \end{array}$

Enrollment intensity **FULL-TIME** For students who had multiple enrollment intensities, classify as full-time

Number of degree/certificate seeking students

Degree/Cert Seeking Students 299

Number of degree/certificate seeking students who completed a program at your institution

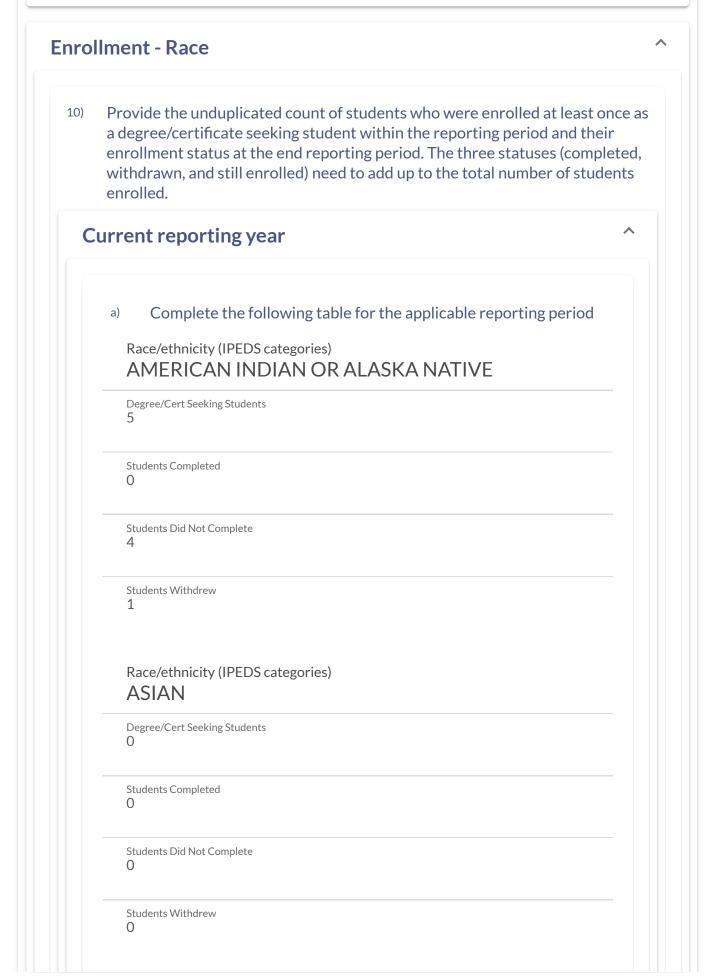
Students Completed 0

Number of degree/certificate seeking students who did not complete but were still enrolled at your institution (i.e., last enrollment record at the end of the reporting period is not a withdraw record)

Students Did Not Complete 273

Number of degree/certificate seeking students who did not complete and withdrew from your institution (i.e., no completion record and the last enrollment record at the end of the reporting period is a withdraw record)

Students Withdrew 26



Race/ethnicity (IPEDS categories) BLACK OR AFRICAN AMERICAN

Degree/Cert Seeking Students 39

 $\begin{array}{c} \text{Students Completed} \\ 0 \end{array}$

 $\begin{array}{c} \text{Students Did Not Complete} \\ \textbf{33} \end{array}$

Students Withdrew 6

Race/ethnicity (IPEDS categories) HISPANIC/LATINO

Degree/Cert Seeking Students 74

Students Completed 0

Students Did Not Complete 70

Students Withdrew 4

Race/ethnicity (IPEDS categories) NATIVE HAWAIIAN OR OTHER PACIFIC ISLANDER

Degree/Cert Seeking Students 0

 $\begin{array}{c} \text{Students Completed} \\ 0 \end{array}$

 $\begin{array}{c} \text{Students Did Not Complete} \\ 0 \end{array}$

 $\begin{array}{c} \text{Students Withdrew} \\ 0 \end{array}$

Race/ethnicity (IPEDS categories) WHITE

Degree/Cert Seeking Students 158

 $\begin{array}{c} \text{Students Completed} \\ 0 \end{array}$

Students Did Not Complete 148

Students Withdrew 10

Race/ethnicity (IPEDS categories) TWO OR MORE RACES

Degree/Cert Seeking Students 10

 $\begin{array}{c} \text{Students Completed} \\ 0 \end{array}$

Students Did Not Complete 7

Students Withdrew 3

Race/ethnicity (IPEDS categories) RACE/ETHNICITY UNKNOWN

Degree/Cert Seeking Students 1

 $\begin{array}{c} \text{Students Completed} \\ 0 \end{array}$

Students Did Not Complete

 $\begin{array}{c} \text{Students Withdrew} \\ 0 \end{array}$

Race/ethnicity (IPEDS categories) NONRESIDENT ALIEN

Degree/Cert Seeking Students 17

Students Completed 0

Students Did Not Complete 15

Students Withdrew 2

Enrollment - Gender/Age

10) Provide the unduplicated count of students who were enrolled at least once as a degree/certificate seeking student within the reporting period and their enrollment status at the end reporting period. The three statuses (completed, withdrawn, and still enrolled) need to add up to the total number of students enrolled.

Current reporting year

a) Complete the following table for the applicable reporting period

Gender (IPEDS categories) WOMEN

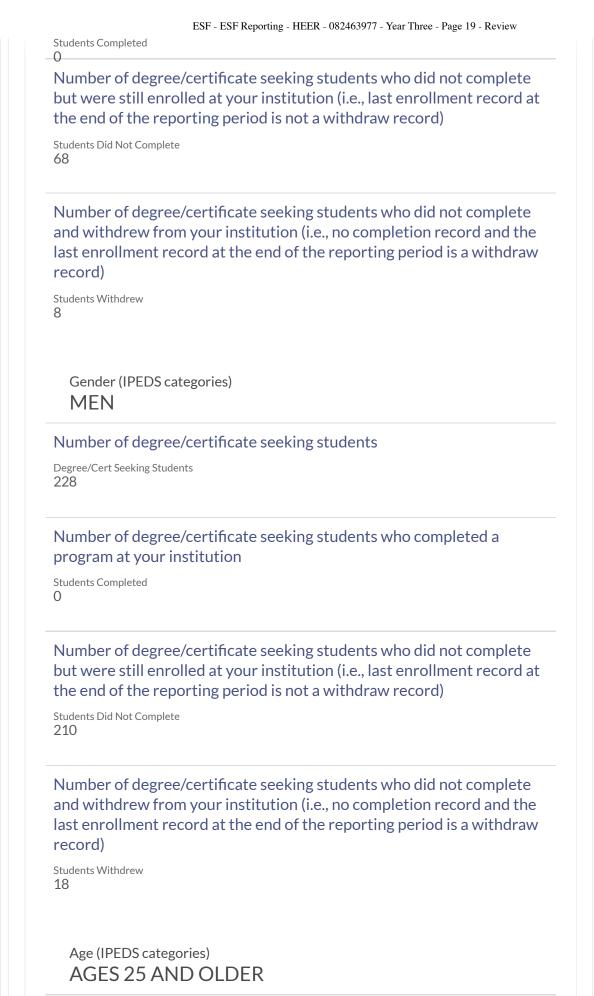
Number of degree/certificate seeking students

 $\begin{array}{c} {\sf Degree/Cert Seeking Students}\\ {\sf 76} \end{array}$

Number of degree/certificate seeking students who completed a program at your institution

 $\mathbf{\wedge}$

 $\mathbf{\wedge}$



Number of degree/certificate seeking students

 $\begin{array}{c} \text{Degree/Cert Seeking Students}\\ \textbf{23} \end{array}$

Number of degree/certificate seeking students who completed a program at your institution

 $\begin{array}{c} \text{Students Completed} \\ 0 \end{array}$

Number of degree/certificate seeking students who did not complete but were still enrolled at your institution (i.e., last enrollment record at the end of the reporting period is not a withdraw record)

Students Did Not Complete 19

Number of degree/certificate seeking students who did not complete and withdrew from your institution (i.e., no completion record and the last enrollment record at the end of the reporting period is a withdraw record)

Students Withdrew 4

Age (IPEDS categories) AGES 24 AND YOUNGER

Number of degree/certificate seeking students

Degree/Cert Seeking Students 281

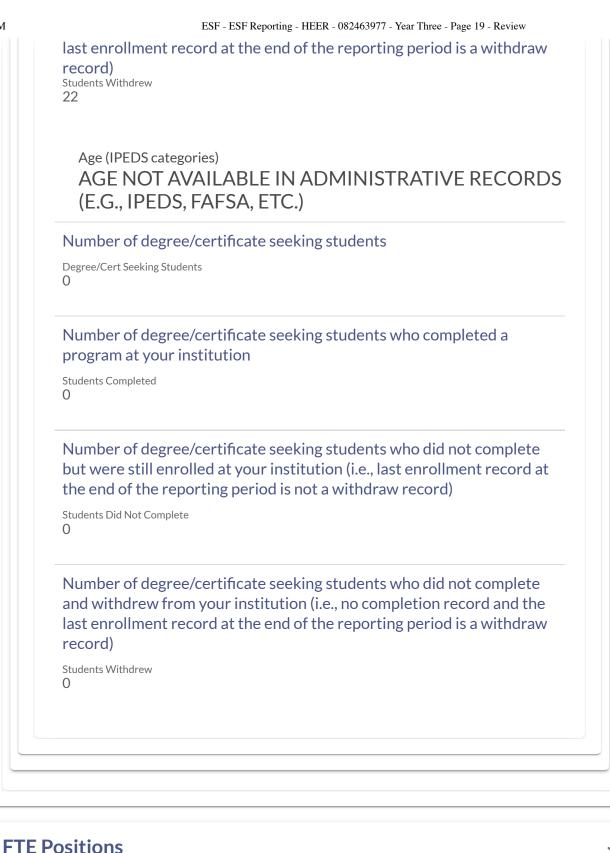
Number of degree/certificate seeking students who completed a program at your institution

 $\begin{array}{c} \text{Students Completed} \\ 0 \end{array}$

Number of degree/certificate seeking students who did not complete but were still enrolled at your institution (i.e., last enrollment record at the end of the reporting period is not a withdraw record)

Students Did Not Complete 259

Number of degree/certificate seeking students who did not complete and withdrew from your institution (i.e., no completion record and the



 $\mathbf{\vee}$

Accreditor Approval

 $\mathbf{\vee}$

Website Policies | API Documentation | Glossary | About the Data | Grantee Help | Data Download ED.gov